



### Parent Meeting Introduction to Read Write Inc.

Teach a child to read and keep that child reading and we will change everything.

And I mean everything.

Jeanette Winterson



# Who is Read Write Inc. for?




Black Hat Bob is on his ship.

This is his peg leg.

8





3 Quick as a flash, Big Malc grabs a Jon-Z DVD and runs off. He runs to Snatch Smith's flat. (Snatch Smith is his best pal.)



"Look at this, Snatch," he brags.

4

Big Malc and Snatch look in the DVD box.

"But it's empty!" says Big Malc.

"All the DVD boxes in shops are empty!" says Snatch. "The DVDs are kept in the back!"



"Why's that, then?" says Big Malc.

"So that they don't get nicked!" says Snatch.

S And then, last spring, Big Malc did all that stuff with the choccy eggs. (He got them off the back of a lorry. A hundred choccy eggs in pink boxes with ribbons on.

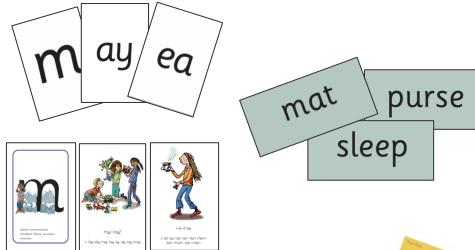
He is planning to sell them.)



5



# **Read Write Inc. Phonics daily lessons**





ReadWith	19.029	Phonics							
	itty	anstore							
<3 init	Read Wr	to Read Write	re Read White r	e. Read Wr	Read Write	Read Wr	Read W7	Read While no	onics
₹\$	Pin it	Mydog	Billythe	Scruf	Playda	Lost	Barke	A very dangerous 🔔	
43	Red Ditt	Set 1 Story a e i o u		Set 3 St vengnk	Set 4 Stor	Set 5 St ay			R.
۲>								ous clous tious	1AL
5	Story by Gill Mar Hustrated by Ti	Story by Gil Muston Hustrated by Tim Arc	Story by Gill Muston Illustrated by Tim Acc)	Story by Gill Mur Hustrated by Ti	Story by Gill Munton Blustrated by Tim Arc	Starty by ANA Mar	Story by Gill Mur Illustrated by Til	Stary by Gill Munton Bustrated by Tim Archbeld	
$\Sigma$	Series develop	Series developed b	Series developed by	Series develop	Series developed b	Series develop	Series develop	Quelos decolos estas Do Dota Miskie	2

Recorditions	2003 (M204m	Cased Witten	299373929 in	76233 (20 <b>11</b> 20 200	Read Within the	Phonics
	☆ Get W Purple	גֹ <mark>ץ Get</mark> Pink	C Crange	∯ Get W Yellow	CC→ Get W Blue Bo	
43	< <u>7</u>	<i>{</i> ]	<3 Č	43	<₽	2 ATT &
			Constraints for the second sec			
43	5	<i>4</i> 3	<b>{</b> 3	< <u>7</u>	43	な 1
£}	<u>۲</u>	£}	☆ ,	<b>☆</b> .	<u>۲</u>	1
43 2	<₃ ≥	<₃ 🛃	<₃ ≧	行 🔄	<li>23 2</li>	<u>ه</u> ک
£}	<b>2</b>	5	5	E	۲	2



# **Progress groups**

- Group children by phonic stages.
- Teach to the group's challenge level.
- Re-assess all children every half term.




# One-to-one tutoring – 'keep up, not catch up!'





# What is phonics?

# Sounds



# Graphemes

demonstrate, containing, roamed, trivial, injured, whimper



# English alphabetic code

- 44 sounds
- 26 letters
- Over 150+ graphemes (letter combinations)

One of the most complex alphabetic codes in the world.



# Speed Sounds Set 1 and Set 2

#### **Consonant sounds – stretchy**

f	l	m	n	r	S	V	Z	sh	th	ng nk	
---	---	---	---	---	---	---	---	----	----	----------	--

**Consonant sounds – bouncy** 

b	c k	d	g	h	j	р	qu	t	W	X	y	ch

Vowel so	ınds – bo	uncy			Vowel so			
a	е	i	0	u	ay	ee	igh	OW

Vowel sounds – stretchy

00	00	ar	or	air	ir	ou	oy
----	----	----	----	-----	----	----	----



# **Pure Sounds (ruthmiskin.com)**

# Sound pronunciation guide






# **Speed Sounds Set 3**

#### Consonant sounds

							1						
l		m	1	n	r	S	V		Ζ	S	h	th	ng
ll	n	nm	n	ın	rr	SS	ve		ZZ	t	i		nk
le	r	nb	k	n	wr	se			S	0	i		
						с			se				
						ce							
С	d		1	h	i	p	au	t		w	x	u	ch
		.					4					9	tch
		. 9	9			PP				••••			
CIL					uye								
ounds													
	е		i		0	u	a	y	e	e	liq	gh 🛛	ow
6	ea						a-	e	é	-e			о-е
							a	i	1	4	i	ie	oa
													0
												y	
			1			•		_					
00		ar	0	or	air	ir	ou		-	ir	е	ear	ure
			0	or	are	ur	ow	'	οί				
			0	re		er							
			a	lW									
			c	ิน									
	c k ck ch	l II n le r c d k dd ck ch ch e ea	l m ll mm le mb	I m n   II mm n   Ie mb k   ck dd gg   ck dd gg   ck i i   ounds i	ll mm nn le mb kn c d g h k dd gg ck d i i ch i i	lmnrllmmnnrrlembknwrcdghkddgghckddgggckddgggckiogeiochioeaioeaioooaroroorareoreaw	lmnrsllmmnnrrsslembknwrsecdghjpkddgghjpckddgghggeckddgshjpckddgghjpckddgghjpckddgghjgeddgghjjgeioueaioueaiiouoorareuroreareiawawiii	l     m     n     r     s     v       ll     mm     nn     rr     ss     ve       le     mb     kn     wr     se     ve       le     mb     kn     wr     se     ve       c     d     g     h     j     p     qu       k     dd     gg     h     g     ppp     qu       k     dd     gg     h     g     ppp     qu       k     dd     gg     h     g     pp     qu       k     dd     gg     h     g     pp     qu       k     dd     gg     h     g     pp     qu       ck     dd     gg     h     g     g     g       ounds     i     i     o     u     a     a       unds     i     i     o     u     a     a       unds     i     i     o     u     a     a       unds     i     i     o     u     u	ImnrsvIImmnnrrssveIembknwrseiIembknwrseiIembknijpqutcdghjppqutkddggjgeppitckddggjgejjjckiiouagckiiouagckiiouagchiouagiiiouagoundsiiouagoundsiiouagoundsiiouagiiiouagoundsiiouagoundsiiiouiiiiouiiiiioiiiiioiiiiiiiiiiiiiiiiiiiiiiiiiiiiiiiiii </td <td>I II II IIm mm mm mbn nn rr rr rr ss ss c cev zz sz ss c cec k dd dd ck chd g g g g h g ge dgep p qu qu fr al al al cet t p p tt t t t dgec k k dd ck chd g g g ge dgep p qu qu fr al al t t t t t t t t t t t t dgep p qu qu qu dget p t<br< td=""><td><math display="block">\left[ \begin{array}{cccccccccccccccccccccccccccccccccccc</math></td><td>ImnrsvzshIImmnnrrssvezztiIembknwrseseseseIembknwrsesesesecdghjpqutwxkddgghgpppptttwxckddgghgpppptttwxckddgghjpqutwxgeiouayeeiodgeiiouayeeieaiouayeaeiiiiiouayeaiiiiiiiioorarorairirowoiiroreawiiiiii</td><td>I II II II IP mm mm mm mm mm mm mm hnn hnn hnn hnn hnn rr rr rr rr rr ss c c cev zz zz ss se c ces zz ti ti ti se ses ti<b< td=""></b<></td></br<></br></br></br></br></br></br></br></br></br></br></br></br></br></br></br></br></td>	I II II IIm mm mm mbn nn rr rr rr ss ss c cev zz sz ss c cec k dd dd ck chd g g g g h g ge dgep p qu qu fr al al al cet t p p tt t t t dgec 	$\left[ \begin{array}{cccccccccccccccccccccccccccccccccccc$	ImnrsvzshIImmnnrrssvezztiIembknwrseseseseIembknwrsesesesecdghjpqutwxkddgghgpppptttwxckddgghgpppptttwxckddgghjpqutwxgeiouayeeiodgeiiouayeeieaiouayeaeiiiiiouayeaiiiiiiiioorarorairirowoiiroreawiiiiii	I II II II IP mm mm mm mm mm mm mm hnn hnn hnn hnn hnn rr rr rr rr rr ss c c cev zz zz ss se c ces zz ti ti ti se ses ti <b< td=""></b<>



# Sounds + blending = word reading







## **Meet Fred**





# **Teach spelling using Fred Fingers**





### **Three reads**

Read W	rite Read Write	ne. Read Writer	Read Wri	Read Write	Read Wri	Read Wr	Read Write to. Phonics
Pin it Red Dit		Billyth( Set 2 Story a e i o u	Scruft Set 3 St vengnk	Playday Set 4 Story ay	Lost Set 5 St ay		A very dangerous dinosaur Set 7 Story 12 ous cious tious
Story by Gill M Illustrated by Series devel	Tir Illustrated by Tim Arcl	Story by Gill Munton Illustrated by Tim Arcl Series developed by	Story by Gill Mun Illustrated by Tir Series develop	Story by Gill Munton Illustrated by Tim Arcl Series developed by	strong by two state Constrained by Th Series develop	Story by Gill Mun Illustrated by Tir Series develop:	Story by Gill Munton Illustrated by Tim Archbold Series developed by Ruth Miskin





"Snatchosaurus is a very dangerous dinosaur," she said. "So it's obvious! We need to find an *even more* dangerous dinosaur to catch him!"

"But where can we find a dinosaur like that?" asked Stegosaurus, cautiously.

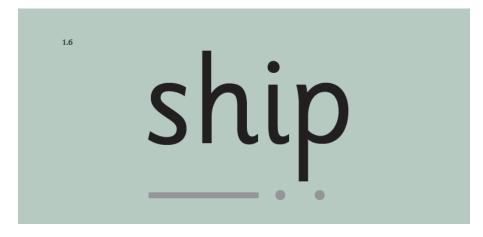
"We will make one!" came the reply.

So they got out their scissors, and their pencils, and their paper, and their card, and their paints, and their sticky tape ... and they made ... a Catchasnatchosaurus! And the famous Snatchosaurus was never seen again!



15

# 'Special Friends', 'Fred Talk'



### Black Hat Bob

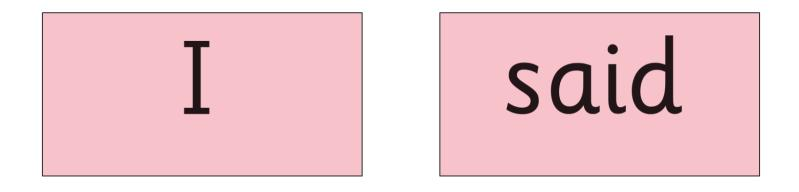
Black Hat Bob is on his ship.

This is his peg leg.





## **Red Words**



This is Red Hat Rob.



"I will grab that cash box," he said.



## Which books will children bring home?



#### Read Write Inc. Phonics eBook Library



#### Welcome to the Read Write Inc. Phonics eBook Library.

Here you'll find eBooks of the core Storybooks for *Read Write Inc. Phonics*, from the Sound Blending books to Grey level. There are also two non-fiction eBooks for each level, from Green to Grey. Click the resources tab to explore the collection, or download our overview chart for a full list.

You can assign these eBooks for pupils to read at home after the 'third read' of the book in class.

Ready to get started? Find out how to set up individual student logins and more on our support site.

Not subscribed yet? Find out how to subscribe to the Read Write Inc. Phonics eBook Library.





# **Virtual Classroom films**





# How do I use the Virtual Classroom?

- 1. Set aside 10 minutes to watch a film with your child each day.
- 2. Find a quiet space for your child to watch the film on a laptop or tablet.
- 3. Praise your child as they join in with the lesson make it fun!

The more they practise using these films, the quicker they'll learn to read.



# What can I do?

- 1. Use pure sounds rather than letter names.
- 2. Use Fred Talk to help your child to read and spell words.
- 3. Listen to your child read their Storybook every day.
- 4. Watch the Virtual Classroom films together.
- 5. Read stories to your child every day.



# Free Video Tutorials (ruthmiskin.com)

Back

### Parents

A A **A** 

#### Read Write Inc. Phonics - Learning to read at home

#### **Parents** films

The films below show parents and carers how we teach children to read and write with *Read Write Inc.* Phonics.

If your child is in a school that teaches *Read Write Inc.* or if you have bought a parent pack, the films will help you and your child practise together at home.

If you have a question for us, please get in touch via our Facebook or Twitter pages and subscribe to our YouTube channel.





# Online resources available

Ruth Miskin Parents' Page: https://www.ruthmiskin.com/parents/

Ruth Miskin Facebook: <a href="https://www.facebook.com/miskin.education">https://www.facebook.com/miskin.education</a>

Free e-books for home reading: http://www.oxfordowl.co.uk/Reading/



# Any questions?





Reading feeds the imagination, it expands horizons and offers new and exciting ways of seeing and making sense of our lives and of the world around us.

Michael Morpurgo

